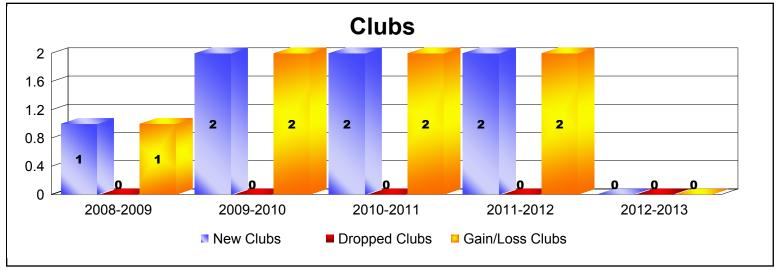
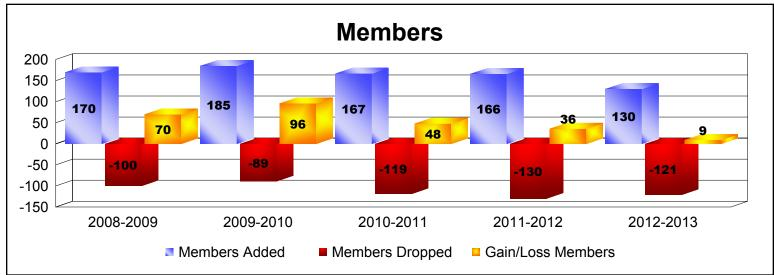
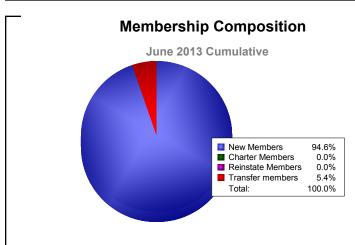
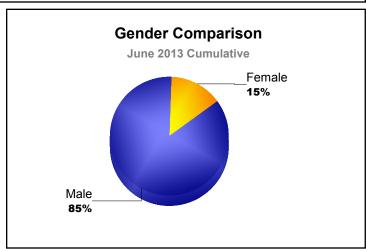
District 111WR As of June 2013 Cumulative

Year	New Clubs	Dropped Clubs	Gain/ Loss Clubs	New Members	Charter Members	Reinstate Members	Transfer Members	Total Member Added	Total Members Dropped	Gain/ Loss Members
2008-2009	1	0	1	125	40	2	3	170	-100	70
2009-2010	2	0	2	130	50	1	4	185	-89	96
2010-2011	2	0	2	111	52	2	2	167	-119	48
2011-2012	2	0	2	100	57	0	9	166	-130	36
2012-2013	0	0	0	123	0	0	7	130	-121	9
Average	1	0	1	118	40	1	5	164	-112	52









MBR0065 Page 1 of 1 9/12/2013 11:17:26AM